

PS-1221 12 Volt 2.0 AH

Rechargeable Sealed Lead Acid Battery



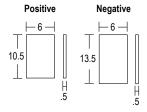
We've Got The Power.™





Terminals

Pressure Contacts



(mm)

Physical Dimensions: in (mm)





L: 5.63 (143) **W**: 0.94 (24) **H**: 2.56 (65) **HT**: 2.56 (65)

Tolerances are +/-0.04 in. (+/-1mm) and +/-0.08 in. (+/-2mm) for height dimensions. All data subject to change without notice.

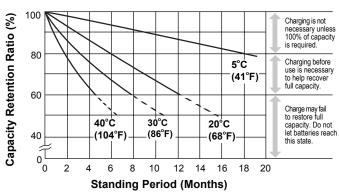
Features

- Absorbent Glass Mat (AGM) technology for superior performance
- Valve regulated, spill proof construction allows safe operation in any position
- Power/volume ratio yielding unrivaled energy density
- Rugged impact resistant ABS case and cover (UL94-HB)
- Approved for transport by air. D.O.T., I.A.T.A., F.A.A. and C.A.B. certified
- U.L. recognized under file number MH 20845

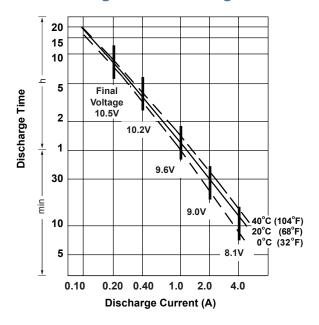
Performance Specifications

Nominal Voltage		
Nominal Capacity		
	20-hr.	(100mA to 10.50 volts)
	10-hr.	(190mA to 10.50 volts) 1.90 AH
	5-hr.	(340mA to 10.20 volts)
	1-hr.	(1.24A to 9.00 volts)
	15-min.	(3.33A to 9.00 volts)
Approximate Weight		
En	ergy De	ensity (20-hr. rate) 1.77 W-h/in3 (108.10 W-h/l)
Specific Energy (20-hr. rate)		
Int	ternal R	esistance (approx.) This battery is protected by a bimetal circuit breaker. If the current discharge temperature rises above design limits the breaker is activated
Max Discharge Current (7 Min.) 6.0 amperes		
$\textbf{Max Short-Duration Discharge Current} \ (10 \ \text{Sec.}) \ n/a - battery \ is \ fused$		
Shelf Life (% of nominal capacity at 68°F (20°C))		
	1 Montl	h
	3 Montl	hs
	6 Montl	hs
Operating Temperature Range		
	Charge	
	Dischar	ge15°F (-10°C) to 105°F (40°C)
Case ABS Plastic		
Power-Sonic Chargers PSC-12300A		

Shelf Life & Storage



Discharge Time vs. Discharge Current



Charging

Cycle Applications: Limit initial current to 600mA. Charge until battery voltage (under charge) reaches 14.4 to 14.7 volts at 68°F (20°C). Hold at 14.4 to 14.7 volts until current drops to under 20mA. Battery is fully charged under these conditions, and charger should be disconnected or switched to "float" voltage.

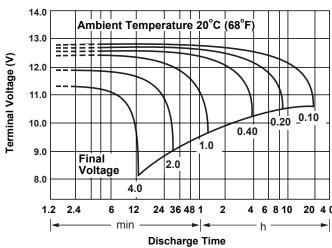
"Float" or "Stand-By" Service: Hold battery across constant voltage source of 13.5 to 13.8 volts continuously. When held at this voltage, the battery will seek its own current level and maintain itself in a fully charged condition.

Note: Due to the self-discharge characteristics of this type of battery, it is imperative that they be charged within 6 months of storage, otherwise permanent loss of capacity might occur as a result of sulfation.

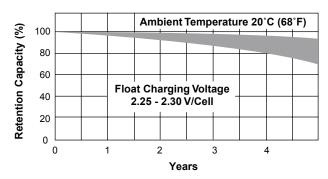
Chargers

Power-Sonic offers a wide range of chargers suitable for batteries up to 100AH. Please refer to the Charger Selection Guide in our specification sheets for "C-Series Switch Mode Chargers" and "Transformer Type A and F Series". Please contact our Technical department for advice if you have difficulty in locating suitable models.

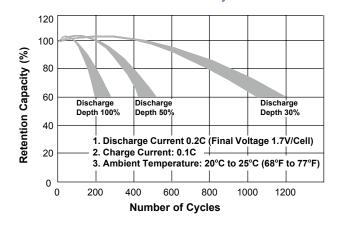
Discharge Characteristics



Life Characteristics in Stand-By Use



Life Characteristics in Cyclic Use



Further Information

Please refer to our website www.power-sonic.com for a complete range of useful downloads, such as product catalogs, material safety data sheets (MSDS), ISO certification, etc..

Contact Information www.power-sonic.com

DOMESTIC SALES

Tel: +1-619-661-2020 Fax: +1-619-661-3650 national-sales@power-sonic.com **CUSTOMER SERVICE**

Tel: +1-619-661-2030 Fax: +1-619-661-3648 customer-service@power-sonic.com **TECHNICAL SUPPORT**

Tel: +1-619-661-2020 Fax: +1-619-661-3648 support@power-sonic.com INTERNATIONAL SALES

Tel: +1-650-364-5001 Fax: +1-650-366-3662 international-sales@power-sonic.com

CORPORATE OFFICE • 7550 Panasonic Way • San Diego, CA 92154 • USA • Tel: +1-619-661-2020 • Fax: +1-619-661-3650